# **FOREST RIVER PARK MODELS**





## FOREST RIVER, INC. PARK MODEL DIVISION

Founded in 1996, Forest River, Inc. has grown to become one of the largest recreational vehicle manufacturers in the United States. As a division of Forest River, Inc., a wholly owned subsidiary of Berkshire Hathaway, Forest River Park Models offers the financial stability afforded to their customers that no other recreational products company in the industry can.

You are making an investment. Forest River wants your investment to hold its value. Forest River's years of park model experience have taught us how to develop a product that is both well-built and price competitive. Combining superior construction, production techniques and quality components have made our products the best in the industry.

To contact a representative for additional information or to request a quote, call (574) 264-7163 or visit our website at www.forestriverinc.com/ParkModels/KOADeluxeCabins



KOA DELUXE CABINS STANDARD FEATURES\*

#### INTERIOR

- HARDWOOD INTERIOR PASSAGE/POCKET DOORS
- LEVER DOOR HANDLES
- 90 INCH SIDEWALL HEIGHT
- 1" X 6" T&G PINE WALLS/CEILING
- 1" PINE TRIM THROUGHOUT
- CATHEDRAL CEILINGS (EXCEPT LOFT)
- VAULTED GABLE W/PENT WNDW (PER MODEL)
- 2" WHITE FAUX WOOD WINDOW BLINDS
- CONGOLEUM LG150 VINYL PLANK FLOORING
- KOA CABIN LIGHTING PACKAGE
- BRUSHED SATIN FIXTURES THROUGHOUT
- SMOKE DETECTOR ON CEILING
- LP GAS-LEAK DETECTOR
- FIRE EXTINGUISHER W/METAL BRACKET
- VINYL MOP BOARD THROUGHOUT
- PREP FOR WALL MOUNT TV MAIN AREAS
- CEILING FAN W/LIGHT KIT MAIN AREAS
- DOUBLE SWITCHES FOR CEILING FAN
- WOOD DINETTE TABLE & 4 CHAIRS
- HIDE-A-BED SOFA W/AIR MATTRESS
- QUEEN PILLOW-TOP MATTRESS W/BOX SPRINGS
- METAL PALTFORM BED BASE
- 2-BUNK MATTRESSES IN BUNK ROOM (PER PLAN)
- 2-BUNK MATTRESSES IN LOFT (PER PLAN)
- POWDER COATED STEEL BUNK RAIL
- POWDER COATED STEEL BUNK LADDER
- COAT HOOKS STRATEGICALLY PLACED
- HIGH-DEFINITION LAMINATE COUNTERTOPS
- 3" LAMINATE BACKSPLASHES
- STAINLESS STEEL KITCHEN SINK
- COMPOSITE BATH SINK W/OVERFLOW
- LIGHTED BATH EXHAUST FAN CURVED SHOWER ROD W/CURTAIN
- RETRACTABLE CLOTHES LINE

- 1 PC. FIBERGLASS TUB/SHOWER OR SHOWER STALL
- DUAL TOILET TISSUE HOLDER
- SINGLE LEVER FAUCET KITCHEN & BATH
- CONCEALED HINGES ON CABINET DOORS
- "DESIGNER" CABINET DOOR PULLS
- APPLIANCE PACKAGE (PER PLAN)

### EXTERIOR

- WHITE THERMOPANE WINDOWS W/LOW-E GLASS
- 12" FRONT & REAR OVERHANGS
- 8" SIDEWALL EAVES
- GREEN METAL ROOF
- PRE-FINISHED CEMENT LAP SIDING-MAHOGANY COLOR
- 36"WHITE EXTERIOR FRONT DOOR W/INTERNAL BLIND
- "CABIN" STYLE PORCH LIGHT @ EXTERIOR
  DOOR
- EXTERIOR GFI RECEPTACLE
- 5/4 COMPOSITE DECKING ON PORCH MODELS
- PORCH SUPPORTS/ RAILINGS PAINTED TO MATCH TRIM

#### **UTILITIES/ INSULATION**

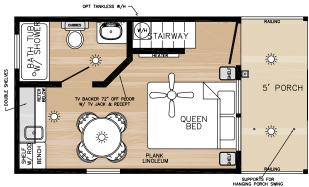
- R-14 BATTEN INSULATION IN FLOOR
- R-11 BATTEN INSULATION IN WALLS
- R-28 BATTEN INSULATION IN ROOF
- OSB EXT. SHEATHING W/HOUSEWRAP WIND BARRIER
- RADIANT HEAT W/INDIVIDUAL THERMOSTATS
- 50 AMP ELECTRICAL SERVICE W/POWER CORD
- 20 GAL ELECTRIC WATER HEATER
- THRU-WALL A/C UNIT(S) PER PLAN
- ILLUMINATED LIGHT SWITCHES PER LOCATION

- ROCKER STYLE LIGHT SWITCHES THROUGHOUT
- BLACK IRON GAS PIPING
- PEX WATER LINES W/LOW POINT DRAIN
- IN-LINE WATER SHUT OFF VALVES @ TOILET & SINKS
- CONSTRUCTION FEATURES
- SOLID STEEL DUAL I-BEAM CHASSIS
- DETACHABLE HITCH
- POLY-WOVEN SIMPLEX UNDERBELLY MATERIAL
- 2" X 6" DOUBLE PERIMETER FLOOR JOISTS
- 2" X 6" FLOOR JOISTS 16" O.C.
- 2" X 4" SIDEWALL STUDS 16" O.C.
- T & G FLOOR DECKING
- RAFTERS 16" O.C.
- INTEGRATED STEEL STRAPPING CONSTRUCTION
- KOA APPROVED
- ANSI 119.5 APPROVED
- RVIA APPROVED



A BERKSHIRE HATHAWAY COMPANY

A Local

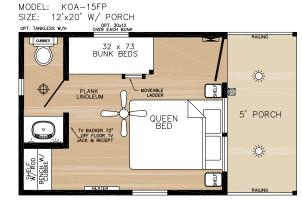


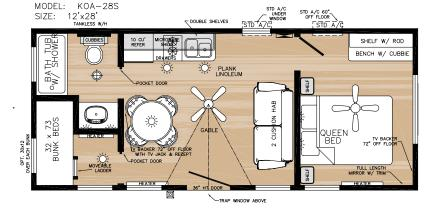


STAIRWA

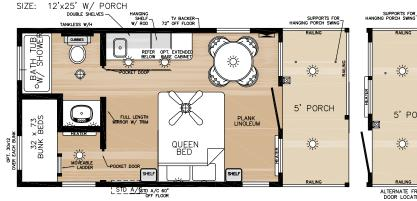


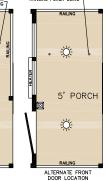
÷




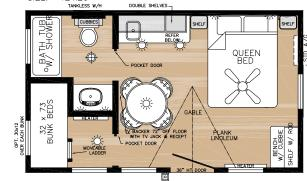








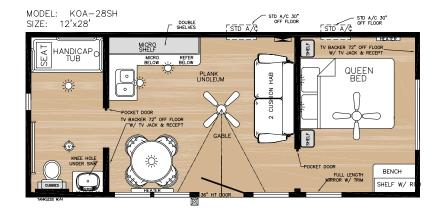


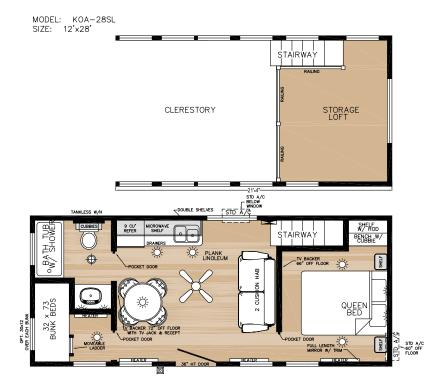




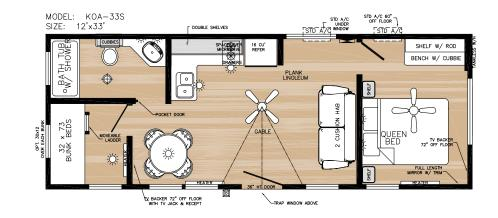
MODEL: KOA-20S SIZE: 12'x20'

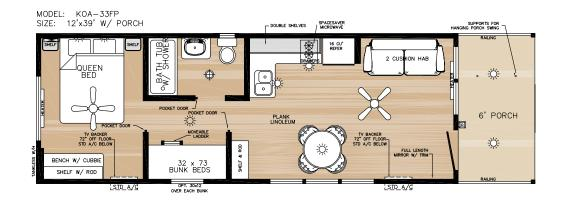
MODEL: KOA-20FP











STD A - 60° OF FLOOR

HEATE

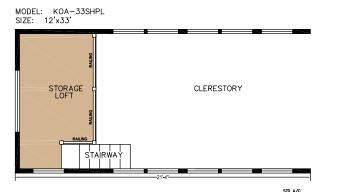


MODEL: KOA-33SL SIZE: 12'x33' 100 STAIRWAY RAILING CLERESTORY STORAGE Ζ -23'-4' DOUBLE SHELVES STD A/C °W∕ SHOWER SPACE DAVER MICRIMAXVE DRAWERS SHELF W/ ROD BENCH W/ CUBBIE 16 CU' REFER STAIRWAY PLANK LINOLEUM TV BACKER  $\bigoplus$ ΗAB QUEEN BED × 73 BEDS ž OPT. 30x12 DVER EACH BUNK LADDER 32 BUNK FULL LENGTH

36" HT D

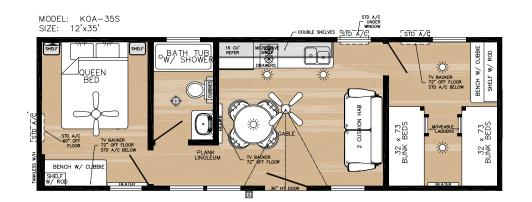
0

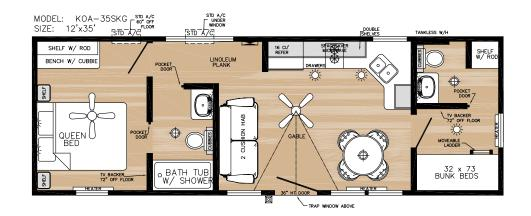
W BACKER 72\* OFF FLOOR WITH TV JACK & RECEPT

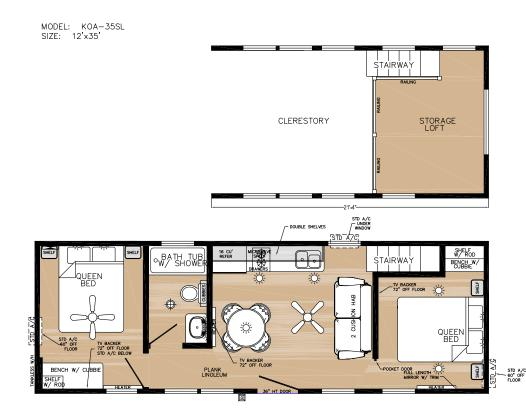


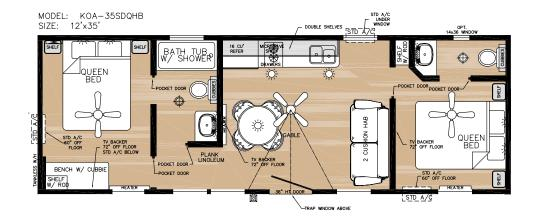


OPTIONAL 8' PORCH











Forest River, Inc. Park Model Division 28936 Phillips St. Elkhart, IN 46514 Phone: (574) 264-7163 Fax: (574) 264-7364 www.forestriverinc.com www.forestriveraccessories.com





A Berkshire Hathaway company.

All specifications contained herein are based on the latest product information at time of printing. Forest River reserves the right to make changes in prices, colors, materials, equipment and specifications at any time without notice and assumes no responsibility for any errors in this brochure. Photographs in this brochure may show props and optional equipment. All units are shipped F.O.B. Elkhart, IN CONSULT YOU LOCAL DEALER FOR WARRANTY INFORMATION

© 2015 Forest River Inc. A Berkshire Hathaway company