






Ground Control


GEN III GROUND CONTROL ELECTRIC ONE TOUCH LEVEL UP SYSTEM



WHITE PERFORMANCE VACCUM
BOND LAMINATED SIDEWALL SIDEOUT CONSTRUCTION




ELECTRIC AWNING WITH MULTI-DIRECTIONAL SERENITY LIGHTING



"STEP ABOVE" MORRYDE LIGHTWEIGHT REMOVEABLE QUAD STEP



"QUICK CHEK" TIRE SAFETY VALVES



"BELLY ARMOR" ENCLOSED CORROGATED UNDERBELLY WITH DUCTED HEAT



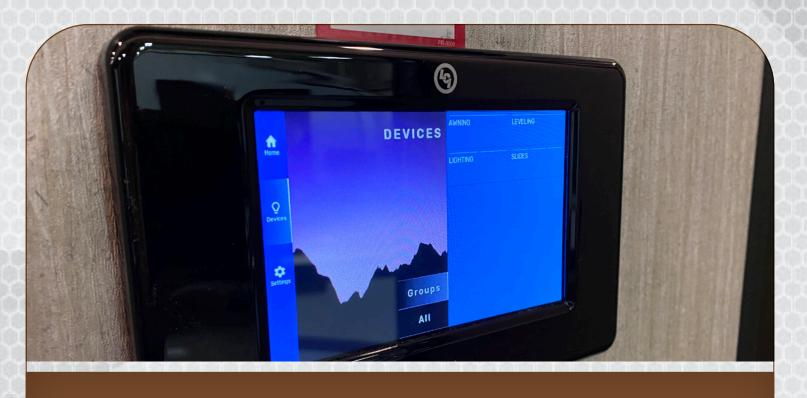
VERSATILE 2" REAR CARGO ACCESSORY HITCH
WITH 300 LB WEIGHT CAPACITY



"TUFF TOP" TUFFEX MAINTENANCE FREE HEAVY DUTY PVC ROOF MEMBRANE



RESIDENTIAL FRENCH DOUBLE DOOR REFRIGERATOR WITH 1000W INVERTER



CENTRALIZED ONE CONTROL SYSTEM FOR AWNING, SLIDES & LIGHTS WITH BLUETOOTH COMPATIBILITY



SOLID SURFACE COUNTERTOP



EASY PULL DAY/NIGHT DECORATIVE BLACKOUT SHADES



"LOCK-TITE" WOOD CORE CABINETRY CONSTRUCTION



15K RACE TRACK AC SYSTEM W/DUAL THERMOSTAT



"CINEMAX" HEATED & MASSAGE THEATER SEATING
WITH CENTER STORAGE, CUP HOLDERS AND ACCENT LIGHTING



HIGH OUTPUT FIREPLACE WITH REMOTE & COLOR ENHANCEMENT