

STANDARDS AND OPTIONS

PLATINUM PACKAGE:

*Not all items available on all models

- Second, Large 15,000 BTU A/C in Bedroom (Fifth Wheels Only)
- 5,000 BTU Fireplace (Enclosed Garage Models Only)
- 96 Gallon Fresh Water Capacity
- Cold Weather 12V Holding Tank Heat Pads
- External 30 Gallon Fuel Station (N/A 27PACK10)
- Forced Air Heated Underbelly and Enclosed Holding Tanks
- Friction Hinge Door
- Full Generator Prep (N/A 27PACK10)
- Happijac Bed Lift System
- Industrial Rubber Garage Floor (Enclosed Garage Models Only)
- High Gloss Gel Coat Exterior
- Power Awning with LED Accent Lighting
- Power Tongue Jack (Travel Trailers Only)
- Ramp Door Patio Deck Railing System
- Rear Canvas Screen/Tent Wall
- Residential Black Stainless Steel Farm Sink Spare Tire
- Washer/Dryer Prep (Enclosed Garage Fifth Wheels Only)
- Wolf Pack King Bed (66 1/2" X 74")
- Wolf Pack Stable Step
- · Zebra Shades in Living Room
- 4 Camera Prep
- LCI OneControl System
- Roof Ladder Prep

STANDARD PACKAGE

- 102" Widebody Design
- High Gloss Gel Coat Exterior
- Large 10 CU FT 12V Refrigerator (TT and 315PACK12)
- On-Demand Tankless Water Heater

30 Amp Service* (Travel Trailers Only)

- 5/8" Tongue and Groove Plywood Floors
- 50 Amp Service (Fifth Wheels Only)
- Auto Level Prep Kit (Fifth Wheels Only)
- 4 Corner Power Stabilizer Jacks (N/A 24PACK14+)
- External High Output LED Loading Light
- X-Large 16 CU. FT. 12V Refrigerator (N/A in TT and 315PACK12)
- Large 15,000 BTU Air Conditioner
- Large 35,000 BTU Forced Air Ducted Furnace
- Large Exterior Folding Grab Handle
- LED Interior/Exterior Lights
- Outside Shower With Hot And Cold Water
- Quick Recovery Water Heater
- Real Wood Cabinet Doors and Drawers

FIFTH WHEEL OPTIONS

 Juice Pack Expansion Panel (100W Panel) Juice Pack Plus Package (300W) Ramp Door Patio Steps Theater Seat IPO Jack Knife Sofa (315PACK12 Only) Party Sofa with Recliners (325PACK13 Only) 5.500W Generator Three Seasons Wall

TRAVEL TRAILER OPTIONS

- Juice Pack Expansion Panel (100W Panel) Juice Pack Plus Package (300W) 4500 Watt Generator
- Party Sofa with Recliners (25PACK12+ Only)
- Ramp Door Patio Steps
- Theater Seat IPO Jack Knife Sofa (27PACK10 Only)

102GOLO STANDARDS AND OPTIONS

GOLD PACKAGE:

- ONLY AVAILABLE ON GOLD MODELS 96 Gallon Fresh Water Capacity
- Friction Hinge Door
- Large Ducted 15K BTU A/C
- Power Awning with LED Accent Lighting
- Besidential Black Stainless Steel Farm Sink
- Spare Tire
- Wolf Pack King Bed
- Wolf Pack Manual Bunk
- Wolf Pack Stable Step
- Zebra Shades in Living Room
- 4 Camera Prep
- LCI OneControl System
- Roof Ladder Prep


WOLF PACK GOLD STANDARD EQUIPMENT

- 102" Widebody Design
- 30 Amp Service* (Travel Trailers Only)
- 5/8" Tongue and Groove Plywood Floors

- External High Output LED Loading Light
- Forced Air Heated Underbelly and Enclosed Holding Tanks
- Large 10 CU, FT, 12V Refrigerator
- Large 35,000 BTU Forced Air Ducted Furnace
- Large Exterior Folding Grab Handle
- LED Interior/Exterior Lights
- Outside Shower with Hot and Cold Water
- Quick Recovery Water Heater
- Real Wood Cabinet Doors and Drawers
- Roof Ducted A/C
- Ramp Door Patio Deck Railing System
- Rear Canvas Screen/Tent Wall
- On Demand Tankless Water Heater

WOLF PACK GOLD OPTIONS

- Industrial Rubber Garage Floor
- Four-Corner Power Travel Trailer Stabilizer Jacks (N/A 24GOLD)
- Juice Pack
- Juice Pack Expansion Panel (100W Panel)




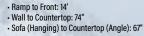
TRAVEL TRAILERS

FIFTH WHEELS

315PACK12







· Sofa (Hanging) to Countertop (Straight): 63" Floor to Happijac Bed: 81"



25PACK12

- Ramp to Front: 12' - Sofa to Sofa (Hanging): 77" · Floor to Happijac Bed: 81"



· Floor to Happijac Bed: 75.75"







 Ramp to Front: 13' · Floor to Happijac Bed: 91" Sofa to Sofa (Hanging): 77" - Floor to Loft: 75"





 Ramp to Front: 14' 6" Floor to Loft: 75" Sofa to Sofa (Hanging): 77" Floor to Happijac Bed: 91"



 Ramp to Front: 15' 10" Floor to Happijac Bed: 91 Sofa to Sofa (Hanging): 77" Floor to Loft: 75

GOLD SERIES

22GOLD13



 Ramp to Front Wall: 13' · Floor to Happijac Bed: 81"

- Sofa to Sofa (Hanging): 77"

Floor to Happijac Bed: 91

Floor to Loft: 75

23GOLD15



 Ramp to Front: 14' Sofa to Sofa (Hanging): 77"

 Ramp to Front Counter: 15' · Sofa to Sofa (Hanging): 77" · Wall to Slide (In): 70" - Garage Door to Rear Slide Wall: 87" · Floor to Happijac Bed: 81"

24GOLD14



 Ramp to Front: 14' • Wall to Countertop: 74" · Sofa (Hanging) to Countertop (Angle): 67"

· Sofa (Hanging) to Countertop (Straight): 63" · Floor to Happijac Bed: 81"

WOLF PACK SPECIFICATIONS

102G O L D WIDE BODY

	23PACK15	24PACK14	25PACK12	27PACK10	315PACK12	325PACK13	345PACK14.5	355PACK14	365PACK16	22G0LD13	23G0LD15	24GOLD14
LENGTH	33' 7"	31' 0"	37' 7"	33' 9"	40' 7"	41' 6"	44' 7"	44' 2"	45' 0"	29' 6"	33' 5"	31' 0"
HEIGHT	12' 5"	12' 5"	12' 5"	12' 5"	13' 5"	13' 5"	13' 5"	13' 5"	13' 5"	12' 5"	12' 5"	12' 5"
HITCH WEIGHT	1,194 LB.	1,274 LB.	1,420 LB.	1,310 LB.	2,260 LB.	2,263 LB.	2,975 LB.	2,798 LB.	2,888 LB.	960 LB.	1,152 LB.	1,112 LB.
UVW	7,886 LB.	7,014 LB.	9,184 LB.	8,454 LB.	11,220 LB.	12,223 LB.	12,836 LB.	12,826 LB.	12,764 LB.	5,808 LB.	6,806 LB.	6,372 LB.
CCC	3,508 LB.	4,460 LB.	2,436 LB.	3,056 LB.	3,040 LB.	4,040 LB.	4,139 LB.	3,972 LB.	4,124 LB.	5,352 LB.	4,546 LB.	4,940 LB.
FRESH WATER	96 GAL.	96 GAL.	96 GAL.	96 GAL.	96 GAL.	96 GAL.	96 GAL.	96 GAL.				
GREY WATER	38 GAL.	38 GAL.	38 GAL.	76 GAL.	38 GAL.	38 GAL.	38 GAL.	38 GAL.	76 GAL.	38 GAL.	38 GAL.	38 GAL.
BLACK WATER	38 GAL.	76 GAL.	76 GAL.	76 GAL.	76 GAL.	38 GAL.	38 GAL.	38 GAL.				
AWNING	15'	15'	21'	15'	21'	12' & 12'	20'	12' & 15'	12' & 15'	15'	15'	15'



PRE-DELIVERY INSPECTION FACILITY 20,000 square feet of quality assurance. The bare essentials for a premium product. This state-of-the-art facility gives immediate daily feedback to production for quality aziurance in every unit built.



www.ForestRiverBuyLocal.com

GVWR (Gross Vehicle Weight Rating) - is the maximum permissible weight of the unit when fully loaded. It includes all weights, inclusive of all fluids, cargo, optional equipment and accessories. For safety and product performance do NOT exceed the GVWR.

GAWR (Gross Axle Weight Rating) - is the maximum permissible weight, including cargo, fluids, optional equipment and accessories that can be safely supported by a combination of all axles.

UVW (Unloaded Vehicle Weight)* - is the typical weight of the unit as manufactured at the factory. It includes all weight at the unit's axle(s) and tongue or pin and LP Gas. The UVW does not include cargo, fresh potable water, additional optional equipment or dealer installed accessories.

CCC (Cargo Carrying Capacity)** - is the amount of weight available for fresh potable water, cargo, additional optional equipment and accessories. CCC is equal to GVWR minus UVW. Available CCC should accommodate fresh potable water (8.3 lbs per gallon). Before filling the fresh water tank, empty black and gray tanks for more cargo capacity.

*Estimated Average based on standard build optional equipment. ** Estimated average based on standard build optional equipment. Values estimated at time of printing.

Each Forest River RV is weighed at the manufacturing facility prior to shipping. A label identifying the unloaded vehicle weight of the actual unit and the cargo carrying capacity is applied to every Forest River RV prior to leaving our facilities. The load capacity of your unit is designated by weight, not by volume, so you cannot necessarily use all available space when loading your unit.

All information contained in this brochure is believed to be accurate at the time of publication. However, during the model year, it may be necessary to make revisions and Forest River, Inc., reserves the right to make all such changes without notice, including prices, colors, materials, equipment and specifications as well as the addition of new models and the discontinuance of models shown in this brochure. Therefore, please consult with your Forest River, Inc., dealer and confirm the existence of any materials, design or specifications that are material to your purchase decision. ©2022 Cherokee, a division of Forest River Inc., a Berkshire Hathaway company.

	AUT EMERGENICY
	4/7 EMERGENCY
ROA	ADSIDE ASSISTANCE
WITH	VEHICLE PURCHASE

SUPPORT

SERVICES

TOWING WINCH-OUT JUMP-STARTS MOBILE MECHANIC TIRE CHANGES **TECHNICAL** FLUID DELIVERY LOCKOUT DEALER LOCATOR SERVICE



VALID FOR 1 YEAR FROM DATE OF PURCHASE

Download our Forest River mobile app or visit our dynamic online manual to enhance your ownership experience. These interactive options provide incredible ease and insight into use, maintenance and enjoyment of your Forest River product.

Ranging from "How-To" videos, pictures and illustrations of various components, systems and features, to fully searchable content and downloadable PDFs for individual component owner's manuals, answers are always just a click away. View the online manual at www.forestriverinc.com/OnlineManual or download our FREE app from the App Store or Google Play!

