



			29' 11"			64		
LIV/W	HITCH	222	LENGTH	HEIGHT	CAPACITY (GAL)			




5,520	2,090	610	28′ 11″	10' 8"	39	74	32
UVW	HITCH	CCC	LENGTH	HEIGHT	CAPACITY (GAL)		
	11/1/1	[]]]]//		9/8/8/2/		17 11/11	

 UVW
 HITCH
 CCC
 LENGTH
 HEIGHT
 CAPACITY (GAL)

 6,440
 768
 1,328
 32'1"
 10'8"
 61
 74
 32

263BHXL

USB CHARGE



:





SINGLE AXLE FLOORPLANS



DOUBLE AXLE FLOORPLANS

3,530

490






175BHLE

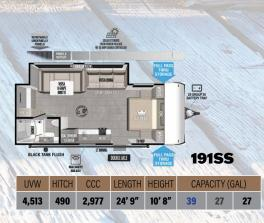
32

42

2,961	340	879	20' 2"	9' 4"	39	27	27
UVW	HITCH	CCC	LENGTH	HEIGHT	CAPACITY (GAL)		















211SSXL HEIGHT CAPACITY (GAL)

LENGTH 5,490 2.988 27' 10" 11' 8" 61 32 678

UVW

HITCH



UVW LENGTH HEIGHT CAPACITY (GAL) 2.812 5,714 726 30'1" 11' 8" 32





Download our Forest River mobile app or visit our dynamic online manual to enhance your ownership experience. These interactive options provide incredible ease and insight into use, maintenance and enjoyment of your Forest River product.

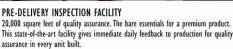
251SSXL

Ranging from "How-To" videos, pictures and illustrations of various components, systems and features to fully searchable content and downloadable PDFs for individual component owner's manuals, answers are always just a click away. View the online manual at www.forestriverinc.com/OnlineManual or download our FREE app from the App Store or Google Play!

SET IT ON

Google⁻play

www.forestriverfrog.com



assurance in every unit built.

BUY

LOCAL

www.ForestRiverBuyLocal.com

GVWR (Gross Vehicle Weight Rating) - is the maximum permissible weight of the unit when fully loaded. It includes all weights, inclusive of all fluids, cargo, optional equipment and accessories. For safety and product performance do NOT exceed the GVWR.

GAWR (Gross Axle Weight Rating) - is the maximum permissible weight, including cargo, fluids, optional equipment and accessories that can be safely supported by a combination of all axles.

UVW (Unloaded Vehicle Weight)* - is the typical weight of the unit as manufactured at the factory. It includes all weight at the unit's axle(s) and tongue or pin and LP Gas. The UVW does not include cargo, fresh potable water, additional optional equipment or dealer installed accessories.

CCC (Cargo Carrying Capacity)** - is the amount of weight available for fresh potable water, cargo, additional option-al equipment and accessories. CCC is equal to GVWR minus UVW. Available CCC should accommodate fresh potable water (8.3 lbs per gallon). Before filling the fresh water tank, empty black and gray tanks for more cargo capacity.

*Estimated Average based on standard build optional equipment. ** Estimated average based on standard build optional equipment. Values estimated at time of printing.

Each Forest River RV is weighed at the manufacturing facility prior to shipping. A label identifying the unloaded vehicle weight of the actual unit and the cargo carrying capacity is applied to every Forest River RV prior to leaving our facilities. The load capacity of your unit is designated by weight, not by volume, so you cannot necessarily use all available space when loading your unit.

All information contained in this brochure is believed to be accurate at the time of publication. However, during the model year, it may be necessary to make revisions and Forest River, Inc., reserves the right to make all such changes without notice, including prices, colors, materials, equipment and specifications as well as the addition of new models and the discontinuance of models shown in this brochure. Therefore, please consult with your Forest River, Inc., dealer and confirm the existence of any materials, design or specifications that are material to your purchase decision.

©2024 Wildwood, a division of Forest River Inc., a Berkshire Hathaway company.



AILABLE ON THE

FREE MEMBERSH

App Store

FOREST RIVER A Berkshire Hathaway company.

24/7 EMERGENCY **ROADSIDE ASSISTANCE** WITH VEHICLE PURCHASE.



WINCH-OUT MOBILE MECHANIC TECHNICAL SUPPORT DEALER LOCATOR SERVICES



VALID FOR 1 YEAR FROM DATE OF PURCHASE

